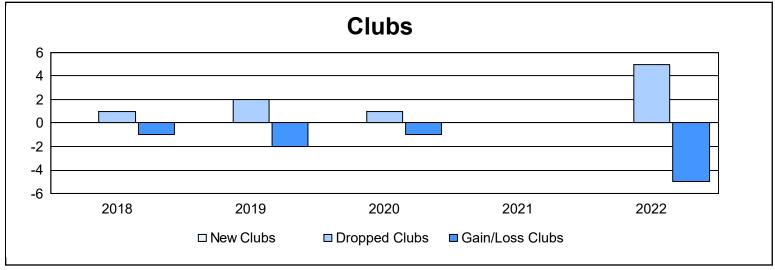
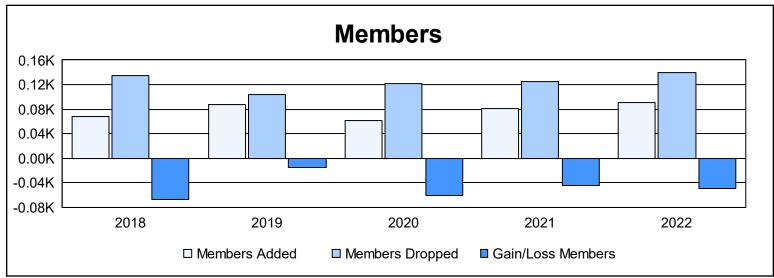
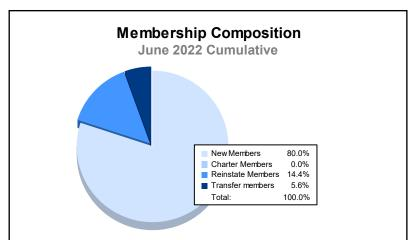
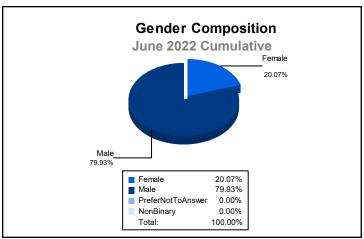
District 15 As of June 2022 Cumulative

| Year | New Clubs | Dropped Clubs | Gain/ Loss Clubs | New Members | Charter Members | Reinstate Members | Transfer Members | Total Member Added | Total Members Dropped | Gain/ Loss Members |
|-----------|--------------|------------------|------------------------|----------------|--------------------|----------------------|---------------------|--------------------------|-----------------------------|--------------------------|
| 2017-2018 | 0 | 1 | -1 | 64 | 0 | 1 | 3 | 68 | 135 | -67 |
| 2018-2019 | 0 | 2 | -2 | 83 | 0 | 3 | 2 | 88 | 103 | -15 |
| 2019-2020 | 0 | 1 | -1 | 57 | 0 | 1 | 3 | 61 | 121 | -60 |
| 2020-2021 | 0 | 0 | 0 | 64 | 0 | 11 | 6 | 81 | 125 | -44 |
| 2021-2022 | 0 | 5 | -5 | 72 | 0 | 13 | 5 | 90 | 139 | -49 |
| Average | 0 | 2 | -2 | 68 | 0 | 6 | 4 | 78 | 125 | -47 |









MBR0065 Page 2 of 2 9/12/2022 2:34:45PM